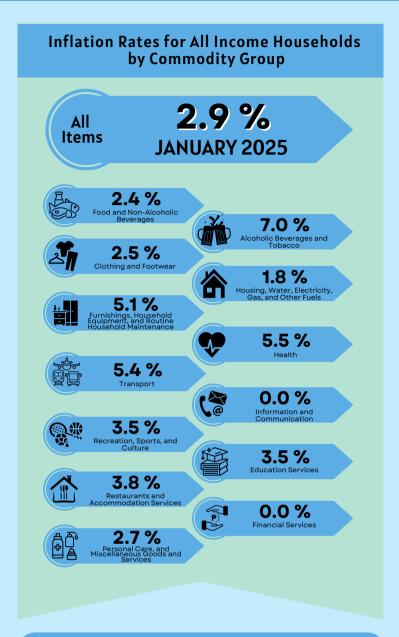
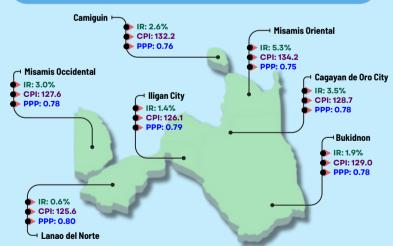
PRICE STATISTICS IN NORTHERN MINDANAO JANUARY 2025 (2018=100)

PSAX-IG-2025-02



Price Situation for All Items by Province and Highly Urbanized Cities




Rate of change of the CPI expressed in percent. Inflation is interpreted in terms of declining purchasing power of peso

CONSUMER PRICE INDEX (CPI)

Indicator of the changes in the average retail prices of a fixed basket of goods and services commonly purchased by households relative to a base year.

PURCHASING POWER OF PESO (PPP)

shows how much the peso in the base period is worth in the current period. It is computed as the reciprocal of the CPI for the period under review multiplied by IOO.



Consumer Price Index for All Income Households by Commodity Group



ALL ITEMS 129.2

ALCOHOLIC BEVERAGES AND TOBACCO

152.4



HOUSING, WATER, ELECTRICITY, GAS, AND OTHER FUELS

123.9



HEALTH 122.4



INFORMATION AND COMMUNICATION

105.0



EDUCATION SERVICES 112.2



FINANCIAL SERVICES









rsso10@psa.gov.ph rsso10socd@psa.gov.ph 0917-821-9152 0939-931-5594



FOOD AND NON-ALCOHOLIC

CLOTHING AND FOOTWEAR

FURNISHINGS, HOUSEHOLD EQUIPMENT, AND ROUTINE

HOUSEHOLD MAINTENANCE

RECREATION, SPORT,

RESTAURANTS AND ACCOMMODATION SERVICES

PERSONAL CARE, AND

MISCELLANEOUS GOODS AND

BEVERAGES 134.1

118.6

122.2

133.8

AND CULTURE 117.0

133.7

SERVICES

123.4



